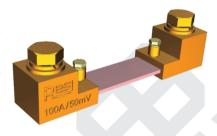


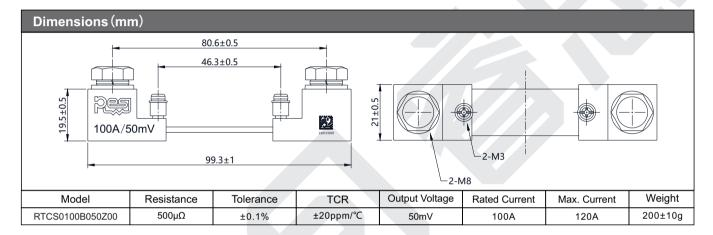
# **Precision DC Ammeter Shunt**

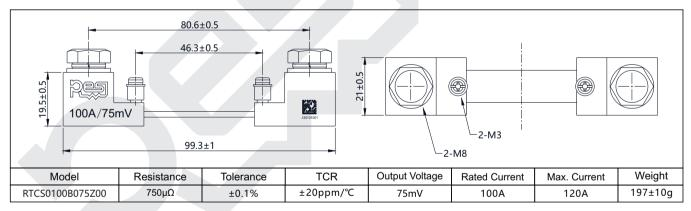
# Precision Shunt, Rated Current 100A, Standard Tolerance 0.1% Low Thermal EMF, TCR ±20ppm/°C

Shunt works at very high current, so the temperature of surface rises sharply which will cause the change of resistance. For precision measurement, we must choose shunts which are with low TCR, low PCR and low Thermal EMF.

Resi launched the precision shunt series which can reach 0.1% 10% to 100% of rated current. The maximum TCR is  $\pm 20$ ppm/°C in the range of -20°C to +120°C. Besides, the shunt has extreme stability with low PCR and low Thermal EMF.







Performance			
Test	Test Method	Standard	
Optimum Surface Temperature	Measured at the center of metal strip	+30°C~+90°C	
Operating Temperature Range	Measured at the center of metal strip	- 40°C~+140°C	
Maximum Surface Temperature	Measured at the center of metal strip	+140°C	
Thermal EMF	When reach heat balance, disconnect the circuit and test EMF	<0.05 μV/°C	
TCR	Measured temperature range of -25°C to +120°C, +25°C Ref.	≤±20ppm/°C	
Current Coefficient	10%-100% Rated Current Test	≤±5ppm/A	
Short Time Overload 2.25 rated voltage for 5 seconds △R≤±		△R≤±0.05%	
Long Time Overload	1.2 rated voltage for 2 hours, +25°C	△R≤±0.1%	
Thermal Equilibrium Time Measured at the center of metal strip when resistance won't change		<5min	

# **Precision DC Ammeter Shunt**



## Custom Service for Your Application (CTS Service)

Each shunt requires precise trimming of value. The main challenge in the trimming process is to reach tight tolerance both at 10% of rated current and 100% rated current. It is known that the temperature curve of Manganin material is not linear, so to adjust the surface temperature of metal strip to the optimum surface temperature is the only way to achieve tight tolerance.

CTS is a free customized trimming service. It will estimate customer's working condition and the average surface temperature of the shunt, and then provides the best resistance for precision measurement. CTS can significantly improve the tolerance. Each CTS product will be assigned with a unique identification code.

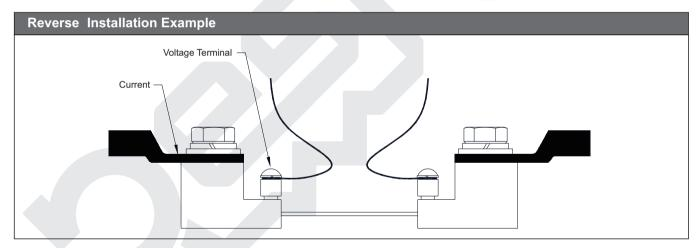
We will provide test reports for every CTS product for free.

If you are interested in CTS service, please contact our sales engineers with below required information.

Minimum Operating Current	Minimum Ambient Temperature		
Maximum Operating Current	Maximum Ambient Temperature		
Working Current Curve	Ambient Temperature Curve		
Final Product	Installation Method		
Final Product Working Condition	Heat Dissipation Condition		
Design Lifetime	Installation Notes or Picture		
Note			

#### Reverse Installation Advice

(1) During the installation of the shunt, it shall be ensured that the copper head is in close contact with the bus bar, and the contact area between the copper head and the bus bar shall be as large as possible. If conditions permit, the size of the bus bar shall be as large as possible and the bus bar shall be clean.



- (2) According to the IEEE standards, the operating current should not be higher than 2/3 of the rated current under the normal conditions.
- (3) Derating is required when the ambient temperature is higher than 40  $^{\circ}$ C to avoid damaging the shunt.
- (4) Air cooling, water cooling, increased physical size, and installation of heat sinks can be used to reduce operating temperature.
- (5) It is recommended to wear gloves when installing the shunt to prevent oil contamination.
- (6) The surface of the copper bar used for inst-

alling the shunt shall be smooth and clean. It is recommended that the surface be plated with nickel or tin to reduce the contact resistance.

(7) Recommended Installation Torque

No.	Bolt Size	Recommended Torque (N.m)
1	M3	0.4~0.8
2	M8	10~15

C&B Electronics Shenzhen Co.,Ltd | www.resistor.today | resi@cbeureka.com | Tel:0755-83981080/83981010

Date: 2022/12/26

No.: E18018 Version: V3



# **Precision DC Ammeter Shunt**

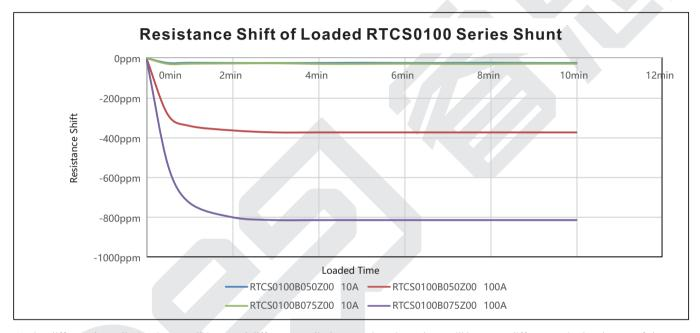
## Storage Instructions

- (1) The shunt shall be stored at a temperature of 5 to 35 ° C, humidity < 60% RH, and the humidity shall be kept at a low level;
- (2) The shunt shall be protected from direct sunlight;
- (3) The shunt shall be stored in a clean and dry environment, free of harmful gases (hydrogen chloride, sulfuric acid, hydrogen sulfide, etc.);
- (4) Special gloves shall be worn for storage and handling to reduce the risk of surface oxidation;
- (5) Under the above conditions, the shunt can be stored for at least 1 year.

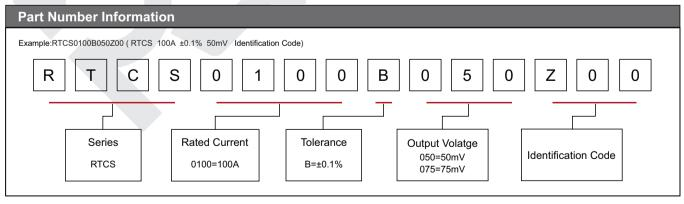
### **Packaging Instructions**

- (1) The minimum package is 1 piece;
- (2) The inner part is sealed and the outer part is customized packing box.

#### **Curve of the Resistance of Loaded Shunt**



\*Under different heat dissipation conditions and different applied copper bar sizes, there will be some differences in the change of shunt on resistance. The above operating conditions are under normal temperature with 100mm<sup>2</sup> copper wire; For customized test, please contact us to provide detailed operating conditions.



\*60mV, 100mV can be customized.